

VW AMAROK



RUGGED LINER LINE OF PRODUCTS





Features and Benefits

Easy on or off in less than six minutes •


1111

- Small assembly and drilling required •
- Completely assembled in the box no loose 0 parts
- Drive with the cover in the open or closed position ٠
- Sleek appearance improves gas mileage ٠
- Can be combined with Rugged Liner Under Rail Bedliner



VWAMAROK OVER RAIL BEDLINER








VWAMAROK OVER RAIL BEDLINER



Access to 12V plug and Tie-downs

Access to Front Tie-downs





OPTIONAL INSTALLATION KIT LIK 34 TO COVER REAR TIE-DOWN AND 12v HOLES

2 pc. 2x4 Rubber Oval Plug

• 1 pc. 2 ¹/₂" Rubber Plug



VWAMAROK OVER RAIL BEDLINER





AMAROK UNDER RAIL BEDLINER






AMAROK UNDER RAIL BEDLINER




Front logo can be replaced with your personalized company logo

Tailgate with 5 attachment points using factory screws









VW AMAROK RUGGED COVER VINYL FOLDING





VW AMAROK RUGGED COVER VINYL FOLDING

Features and Benefits

- Easy on or off in less than three minutes
- Completely assembled in the box no loose parts
- Drive with the cover in the open or closed position
- Tailgate lock can provide additional security
- Sleek appearance improves gas mileage
- Safety strap included
- <u>Can be combined with Rugged Liner</u>
 <u>Under Rail Bedliner</u>





VW & M& ROK RUGGED COVER VINYL FOLDING

acket



Installation is simple, quick, and easy Small assembly and drilling required

- 1. Place the cover on front of truck bed
- 2. Secure front clamps
- 3. Attach safety straps
- 4. Attach Rear Bracket to Rear Rail inner Lip
- 5. Undo both clips so cover can be unfolded
- 6. Unfold first section
- 7. Unfold second section
- 8. Cover is laying down flat
- 9. Secure rear clamps for a tight fit





